

Dyalog[™] for Windows

Guide to the Code Libraries

Version 12.1.0

Dyalog Limited

South Barn Minchens Court Minchens Lane Bramley Hampshire RG26 5BH United Kingdom

tel: +44 (0)1256 830030 fax: +44 (0)1256 830031 email: support@dyalog.com http://www.dyalog.com

Dyalog is a trademark of Dyalog Limited Copyright © 1982-2009



Copyright © 1982-2009 by Dyalog Limited. All rights reserved.

Version 12.1.0

First Edition October 2009

No part of this publication may be reproduced in any form by any means without the prior written permission of Dyalog Limited, South Barn, Minchens Court, Minchens Lane, Bramley, Hampshire, RG26 5BH, United Kingdom.

Dyalog Limited makes no representations or warranties with respect to the contents hereof and specifically disclaims any implied warranties of merchantability or fitness for any particular purpose. Dyalog Limited reserves the right to revise this publication without notification.

TRADEMARKS:

Intel, 386 and 486 are registered trademarks of Intel Corporation.

IBM is a registered trademark of International Business Machines Corporation.

Microsoft, MS and MS-DOS are registered trademarks of Microsoft Corporation.

PostScript is a registered trademark of Adobe Systems, Inc.

SQAPL is copyright of Insight Systems ApS.

The Dyalog APL True Type font is the copyright of Adrian Smith.

TrueType is a registered trademark of Apple Computer, Inc.

UNIX is a trademark of X/Open Ltd.

Windows, Windows NT, Visual Basic and Excel are trademarks of Microsoft Corporation.

All other trademarks and copyrights are acknowledged.

Contents

INTRODUCTION	1
COMMUNICATION	2
Calls to the Windows API	
QuadNA workspace	
Calls to C functionsXUtils Auxiliary Processor	
OLE	
Loan workspace	
CFiles workspace	11
DCOMReg workspace	11
OLEAuto workspace	11
OLEAsync workspace	11
Shortcut workspace	11
Sockets	12
APLServe folder	
Chat workspace	
Conga workspace	
QFiles workspace	
RExec workspace	
WWW workspace	13
DEVELOPMENT TOOLS	
BuildSE workspace	
Display workspace	
Math workspace	
Patch workspace	
Util workspace	19
DYNAMIC FUNCTIONS	
DFns workspace	
Eval workspace	
Min workspace	
Max workspace	
Tube workspace	
GRAPHICAL USER INTERFACES	
Dyalog system classes	
Arachnid workspace	
BMEd workspace	22
CPro workspace	22
Graphs workspace	22
PocketWD workspace	22
WDesign workspace	22
WIntro workspace	23
WTutor workspace	23

WTutor95 workspace	23
WinForms	
GDIForms workspace	
Tetris workspace	24
WinForms workspace	24
OBJECT ORIENTATIONOO4APL folder	
PRESENTATION Newleaf workspace	
RainPro	
STORAGEDDB workspace	
Files workspace	29
SQAPL workspace	
THREADSLift workspace	
PACKAGING OCXBrows workspace	
ActiveX folder	32
APLClasses folder	32
APLScript folder	32
ASP.Net folder	
APPENDIX: OBSOLETE WORKSPACES	33



Introduction

This is a guide to the workspaces, scripts and DLLs supplied with Dyalog 12.1.

Since version 12.0, Dyalog has begun a programme of developing new exemplary and tutorial material for programmers, which had remained fairly static for several releases prior to that time. This guide was first provided with v12.0, and is the result of the first step of the programme: to review the existing material, removing or archiving what is no longer relevant, and bringing what remains up to date.

From version 12.1, Dyalog intends to accelerate the production of "library" code, and will publish new components of the Code Libraries on the internet, in order to allow more frequent updates to recently added parts of the library than would be possible if the library can only be updated with each release of Dyalog APL itself. Please visit:

http://www.dyalog.com/library

... for up-to-date information on additions and updates to the code library.

Since version 12.0, much sample code is shipped in the form of *scripts*, rather than workspaces. The Classes folder contains exemplary class and namespace scripts. These are described in the documents *Simple APL Library Toolkit (SALT)* and *Spice command bar*. Version 12.1 adds the ability to encapsulate tools as *User Commands*, and a number of such tools are included with v12.1. See the separate *User Commands* manual for more information.

For migration tools, see the Workspace Transfer document.

Many workspaces remain in the folders in which they have been shipped previously. Some earlier versions contained location dependencies, which have now been removed. In future releases workspaces may be shipped in different paths, reflecting progressive reorganisation of the code libraries.

The material here comprises workspaces and DLLs, labelled as follows.

Use This code is offered by Dyalog for common tasks. You

should find it runs efficiently and reliably. The code is not offered as examples for study and in some cases, such as the XUtils Auxiliary Processor, the source is not

provided.

Study This code is offered for study as examples of how to write

certain kinds of programs, such as a GUI, or as tutorials. Some of it supports descriptions in other manuals, such as the *Interface Guide*. It is not generally optimised for any performance characteristics, but written primarily for

clarity.

Archive These workspaces contain solutions to problems now

rarely encountered, or for which different solutions are now recommended. They are provided for continuity.

Some workspaces not listed here remain in the ws folder while their eventual fates are decided. Dyalog welcomes any views you might have about them.



Communication

Calls to the Windows API

QuadNA workspace

STUDY This workspace contains functions that illustrate the use of DNA to invoke the

Windows API.

Beep N times on the system speaker

Blink Set the cursor blink time

cd Change directory

DllVersion Major and minor version numbers of a DLL

DumpWindow Copy a form's window to the Clipboard as a bitmap

Env Return the environment variables as strings

GetLocalTime Return local time as a vector

GetSystemTime Return system time as a vector

GetVersion Return operating system version

HTTPDate Current date and time in RFC1123 date format

MsgBox Pop a Windows message box

Replace Replace or insert text into an Edit or RichEdit object

SetSesh Maximise, minimise or restore the session window

Set Tabs Set tab stops in a Windows ListBox object



Calls to C functions

XUtils Auxiliary Processor

C utility functions

USE

The XUtils Auxiliary Processor provides a set of fast utility functions written in C. Starting the Auxiliary Processor causes the following external functions to be defined in your workspace. Each of these is described fully in the following sections.

avx	Returns the zero-origin index in AV of a character array
box	Converts matrices to vectors and vice-versa
dbr	Delimited blank removal
hex	Returns the internal hexadecimal representation of an array
ltom	Converts a character linelist to a matrix
ltov	Converts a character array to a vector of vectors
mto1	Converts a character array to a linelist
s s	String search and replacement
vtol	Converts an array of character vectors to a line-list

Using XUtils

The Auxiliary Processor is invoked by:

```
'XUTILS' □CMD ''
```

The left argument is a simple character vector containing the name of the file (XUTILS) containing the XUtils auxiliary processor.

The right argument is relevant only in the UNIX environment and is ignored in Dyalog APL/W.

avx	R←avx	Y
-----	-------	---

Returns the origin zero index of a character array in $\square AV.$

Y must be a simple character array. The result has the same rank and shape as Y but with each character replaced by its zero-origin index in $\square AV$.

Example:

```
□+A+3 4ρ'ABCDEFabcdef'
ABCD
EFab
cdef
avx A
65 66 67 68
69 70 17 18
19 20 21 22
```



box R←{X}box Y

Converts matrices to vectors and vice versa.

Y must be a simple matrix, vector or scalar. X, if present, must be a simple scalar or 1- or 2-element vector, of the same type as Y.

X defines the delimiter and fill element in Y. If it is a scalar or 1-element vector it specifies the delimiter. If it is a 2-element vector the first element specifies the delimiter and the second specifies the fill element. The default value for the delimiter and fill element is the prototype of Y.

If Y is a vector it is taken to be a number of subvectors separated by the delimiter. The result in this case will be a matrix with one row more than the number of delimiters in Y, and with as many columns as Y's longest subvector. The rows are left justified and padded with fill elements as necessary. If Y is a matrix it is taken to contain one subvector per row.

The result is a vector. Each row, from the left to the last non-fill element is moved to the result, with all but the last row being terminated by a delimiter.

Examples:

```
box 1 2 3 0 1 2 3 4 0 1 2 0 1
1 2 3 0
1 2 3 4
1 2 0 0
1 0 0 0
      ','box'Curtin Adam,Brand Pauline,Scholes John'
Curtin Adam
Brand Pauline
Scholes John
      +A←box 'TEXT
                     FOR DESPACING'
TEXT
FOR
DESPACING
      box A
TEXT FOR DESPACING
```

dbr R←dbr Y

Delimited blank removal. Removes leading and trailing and excess spaces from a character vector.

Y must be a simple character vector or scalar. The result is the same as Y but with all leading and trailing spaces removed, and with multiple blanks replaced by single blanks.

Example:

```
dbr ' The cat sat on the mat 'The cat sat on the mat
```



hex R←hex Y

Returns the internal hexadecimal representation of an array.

Y is an array. The result is a character vector containing the internal hexadecimal representation of the array. If Y is nested, the result is a linelist (character vector delimited by <NEWLINE> characters).

Examples:

```
hex 1 2 3

00000004 F1200000 00000003 010203FF

hex 'ABC' (2 3p16)

00000005 71600000 00000002 0080184C 00801860

00000004 F1000000 00000003 414243FF

00000006 F2200000 00000002 00000003 01020304 0506FFFF
```

ltom R←{X}ltom Y

Converts a character linelist to a character matrix.

Y must be a simple character array. X, if present, must be a character scalar or 1-element vector. X specifies the delimiter by which Y is to be split. The default is <NEWLINE>.

If any dimension of Y is 0, the result is the array 0 0p''. Otherwise Y is first ravelled; then if the last character is not equal to X one is appended; and the result is a character matrix formed by splitting Y at each occurrence of the delimiter X. The number of rows in the result is equal to the number of delimiters.

Examples:

```
NAMES←'PETER', □TC[3], 'JOE'
NAMES

PETER

JOE
1 tom NAMES

PETER

JOE

p□←',' ltom 'PETER, JOE, HARRY, MARY'

PETER

JOE
HARRY
MARY

4 5
```

ltov R←{X}ltov Y

Converts a character linelist to a vector of character vectors.

Y must be a simple character array. X, if present, must be a character scalar or 1-element vector. X specifies the delimiter by which Y is to be split. The default is <NEWLINE>.

If any dimension of Y is 0, the result is the array $0\rho e^{-1}$. Otherwise, Y is first ravelled; then if the last character is not equal to X one is appended; and the result is a vector of character vectors formed by splitting Y at each occurrence of the delimiter X. The shape of the result is equal to the number of delimiters.



Examples:

```
NAMES←'PETER', [TC[3], 'JOE'
NAMES

PETER

JOE

1tov NAMES

PETER JOE

p□←', 'ltov'PETER, JOE, HARRY, MARY'

PETER JOE HARRY MARY

4
```

$R\leftarrow\{X\}$ mtol Y

Converts a character array into character linelist. Y must be a simple character array. X, if present, must be a character scalar or 1-element vector. X specifies the delimiter with which each row of the last dimension of Y is to be separated from its neighbours. The default is <NEWLINE>.

The result is formed by taking each row of the last dimension of Y, removing trailing blanks, appending a delimiter, and catenating them together into a simple character vector.

Example:

```
□←A←4 6ρ'ABC DEFG HI JKLMNO'
ABC
DEFG
HI
JKLMNO

ρ□←mtol A
ABC
HI
JKLMNO
19

ρ□←','mtol A
ABC,DEFG,HI,JKLMNO,
```

 $R \leftarrow \{X\}$ ss Y

ss is a string search and replacement function which matches $\square AV$ strings using a type of matching known as "regular expressions". A regular expression provides a method of matching strings directly and by using patterns: see below.

Y must be a 2 or 3 element nested vector of character vectors. X, if present, must be a simple boolean scalar or 1 or 2-element vector.

X defines the mode of search. If it is a scalar or one element vector it specifies whether case is significant. If it is a two element vector the first element specifies whether case is significant and the second specifies the type of result. These options are summarised in the table below:

	0 (default)	1
x[[1]	Case is significant in searches	Case is not significant in
		searches
x[2]	Result is an integer vector of the	Result is a boolean vector



1-origin indices of the start of each occurrence of the search string

with 1's indicating the start of each occurrence of the search string

If Y is a 2-element vector, a string search is performed. The result is the instances of the regular expression Y[2] in Y[1], represented as specified in X.

If Y is a 3-element vector, a string replacement is performed. The result is Y[1], with all matches of the regular expression Y[2] replaced by Y[3].

Regular Expressions:

The simplest regular expression is any character that is not a special character, which matches only itself:

```
ss 'This is a string' 'i' 3 6 14
```

More complex regular expressions can be formed by concatenating several expressions:

```
ss 'This is a string' 'is'
```



The following characters have special meaning:

^ \$. * () [] \

and are used to form more complicated patterns. The following is a summary of the special characters:

Matches any single character

Forces the regular expression following it to match the string that starts the vector. Note that this is the APL and

symbol, not the ASCII caret.

Forces the regular expression preceding the \$ to match \$

the string that ends the vector.

[abc] This matches the set of all characters found between the

"[" and "]". If there is a "-" in the expression (as in [a-z]), then the entire range of characters is matched. If the first character after the "[" is "^", then any character but those in the set are matched. Other than this, regular expression characters lose their special significance inside square brackets. To match a "A" in this case, it must appear anywhere but as the first character of the class. To match a "]", it should appear as the first character of the class. A "-" character loses its special significance if it is

the first or last character of the class.

Used to escape the meaning of any following special ١

character. For example, "\\$" is needed to match a literal

"\$", and "\n" is used to match carriage return.

Parentheses are used to group regular expressions. (re)

re* Match any number (including zero) of occurrences of the

regular expression.



Errors:

In addition to the standard APL error messages, ss also returns error codes for an ill-formed regular expression, as follows:

ERROR 240	Bad number
ERROR 241	\ digit out of range
ERROR 242	Illegal or missing delimiter
ERROR 243	No remembered search string
ERROR 244	\(\) imbalance.
ERROR 245	More than 2 numbers given between \{ \}
ERROR 246	} expected after \
ERROR 247	First number exceeds second in \{\}
ERROR 248	[] imbalance
Examples:	
A←'HERE IS A	A VECTOR to be searched'
A Find start posit	ion of VECTOR
ss A 'VECTOR	R'
A Replace VECTOR v	vith STRING
A←ss A 'VEO, HERE IS A STRING H	CTOR' 'STRING' to be searched
A Match E or e, fo	ollowed by space
ss A '[Ee] ' 4 22	
	ences the characters AEIOU, not naracter from the same set
A Case sensiti	ive, return positions of matches
ss A'[AEIOU] 2 4 6 9 14][^AEIOU]'
A Not case ser	nsitive, return positions of matches
1 ss A'[AEI0 2 4 6 9 14 19 22 2	
A Extract all char A disregarding cas	racters from the set AEIOU, se
(1 1 ss A'[/ EEIAIoeeae	AEIOU]')/A



```
A Replace all characters AEIOU with null ss A'[AEIOU]' ''
HR S STRNG to be searched
```

vtol R←{X}vtol Y

Converts an array of character vectors into a character linelist.

Y must be an array of character vectors. X, if present, must be a character scalar or 1-element vector. X specifies the delimiter with which each element of Y is to be separated from its neighbours. The default is <NEWLINE>.

The result is a simple character vector formed by appending the delimiter to each element of Y, and catenating them to form a vector.

Example:

```
A+2 2ρ'ABC' 'DEFG' 'HI' 'JKLMNO'

A

ABC DEFG

HI JKLMNO

ρ□+',' vtol A

ABC,DEFG,HI,JKLMNO,

19
```



OLE

Object Linking and Embedding

Loan	work	kspace
------	------	---------------

STUDY This workspace illustrates an OLE Server using a loan sheet example. Visual Basic

and Excel client samples are included.

CFiles workspace

This workspace illustrates an OLE Server that allows you to read Dyalog component

files into Excel.

DCOMReg workspace

USE This workspace contains functions that may be used to register an OLE Server,

written in Dyalog APL, for DCOM.

OLEAuto workspace

This workspace illustrates how you can access OLE Servers such as Microsoft

Access and Microsoft Excel.

OLEAsync workspace

STUDY This workspace illustrates how an OLE Server written in Dyalog may be called so

that it executes in parallel (asynchronously), possibly on a different computer.

Shortcut workspace

STUDY This workspace illustrates how you may call OLE objects via non-standard

interfaces. This example creates a shortcut on your desktop.



Sockets

Communicating through TCP/IP sockets

APLServe folder

A simple webserver

ARCHIVE

The SERVER workspace provides the framework for a multi-threaded APL webserver that may be used to deliver Dyalog applications via the Web or an intranet. See WebServer in the CONGA workspace for this function.

As supplied, the SERVER workspace contains a number of example applications designed to illustrate the principles involved. When you load the workspace, its $\square LX$ starts the SERVER running on your computer. You may then access the webserver using a browser such as Internet Explorer or Firefox.

The SERVER workspace and the files it uses are supplied in the APLSERVE folder.

Chat workspace

STUDY

This workspace illustrates how the TCP/IP interface can be used to chat between two or more APL workspaces.

Conga workspace

USE

This workspace contains classes and namespaces for communicating through TCP/IP sockets.

DRC Tools for socket communications

FTPClient Implement a simple, passive-mode FTP client

HTTPUtils Tools for HTTP communications

Parse a string and set switches values accordingly

RPCServer Server for Remote Procedure Calls

TelnetClient Simple Telnet client

TelnetServer Telnet server

TODServer Time-of-day server

WebServer Minimal web server

The Samples namespace contains examples of using the Conga classes.

QFiles workspace

STUDY

This workspace illustrates how the TCP/IP interface may be used to implement a client/server component file system.



RExec workspace

STUDY This workspace illustrates how the TCP/IP interface may be used to implement

client/server (remote execution) operations.

WWW workspace

ARCHIVE This workspace contains basic functions to illustrate the principles of internet access

using Dyalog. See WebServer in the CONGA workspace for this function.



Development tools

BuildSE workspace

USE

This workspace is used to build the default APL session. To configure the session differently, you may edit the functions and rebuild and save the session.



Display workspace

Exhibiting array structure

Exhibiting array structur

The DISPLAY workspace contains a single function called DISPLAY. It produces a pictorial representation of an array, and is compatible with the function of the same name which is supplied with IBM's APL2. The DISPLAY function in the UTILS workspace is very similar, but employs line-drawing characters. A third form of presentation is provided by the DISP function which is also in the UTILS workspace.

As there is nothing else in the DISPLAY workspace (the description is stored in its $\square LX$ rather than in a variable) the function can conveniently be obtained by typing:

)COPY DISPLAY

DISPLAY is monadic. Its result is a character matrix showing the array with a series of boxes bordering each sub-array. Characters embedded in the border indicate rank and type information. The top and left borders contain symbols that indicate rank. A symbol in the lower border indicates type. The symbols are defined as follows:-

→	Vector
↓	Matrix or higher rank array
Ө	Empty along last axis
ф	Empty along other than last axis
€	Nested array
~	Numeric data
-	Character data
+	Mixed character and numeric data
∇	□OR object

Example:

DISPLAY 'ABC' (1 4p1 2 3 4)



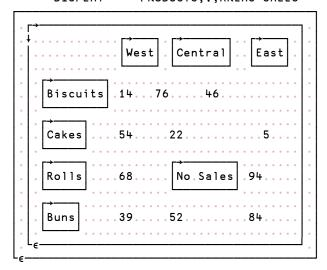
Example:

```
AREAS+'West' 'Central' 'East'

PRODUCTS+'Biscuits' 'Cakes' 'Rolls' 'Buns'

SALES+?4 3p100 	SALES[3;2]+c'No Sales'

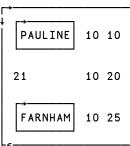
DISPLAY' ' PRODUCTS,,,AREAS SALES
```



Example:

□SM←↑('PAULINE' 10 10)(21 10 20)('FARNHAM' 10 25)

DISPLAY □SM





Math workspace

Extended mathematical functions

Exteriord mathematical fariotics

The functions in this workspace perform complex arithmetic. Complex arrays are represented by depth-2 arrays of real-imaginary pairs.

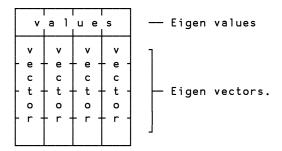
The code consists entirely of dynamic functions, and illustrates encapsulation through dfns.

The workspace requires dynamic link libraries LAPACK.DLL and FFTW.DLL.

There are six functions:

Eigen takes an $n \times n$ real or complex matrix and returns an

 $(n+1)\times n$ result of Eigen: Values, $\$



Domino is a complex generalisation of APL's primitive 🗄

function.

Fourier takes a real or complex array right argument and performs

a Fourier Transform, or its inverse.

Hermite Hermite polynomials

Laguerre polynomials

Legendre Legendre polynomials



Patch workspace

Updates to the interpreter

The PATCH workspace allows you to update the interpreter from the Dyalog website. (Patches contain bug fixes and/or enhancements.)

In each edition, there are four files that can be patched. You *need* patch only the files you use; but you might consider it wise to patch all four so no doubt arises.

The Dyalog installation folder has the interpreter as an executable and as a Dynamic Link Library. It also has Runtime versions of the same files. The names vary slightly between the Classic and Unicode editions.

Classic Edition:

```
dyalog.exe bin\dyalog120.dll

dyalogrt.exe bin\dyalog120rt.dll

Unicode Edition:

dyalog.exe bin\dyalog120_unicode.dll
```

dyalogrt.exe bin\dyalog120rt_unicode.dll

The DLLs are used by Dyalog applications exported as OCX controls, etc. If you run all your applications using the Dyalog executable file, you can neglect patching the DLLs.

You cannot patch a file that is the result of patching. Patches are applied only to the original version as shipped; this is called the *base version*. Base versions are already saved in the Base folder of the Dyalog installation directory.

When you load the PATCH workspace, its wizard starts. The wizard allows you to patch files straight from the Dyalog webserver, or from patch files you have downloaded.

By default, in patching the executables, the wizard attempts to apply patches to the base version, and overwrite the current executables with your latest patched versions. So, when patching, it is convenient to start by

- closing all Dyalog sessions;
- starting the base version;
- loading the PATCH workspace.

When the wizard finishes, it will close the session, and you can start a new session with your updated interpreter.

If the wizard is writing the patched file outside the Dyalog installation folder, or if it is unable to overwrite dyalog.exe (because you are using it to run the wizard) it will give the patched file a suffix of .patched.exe or .patched.dll. You can then rename them in Explorer to replace current EXEs or DLLs.



Util workspace

APL utility functions

A L dulity lanction

The UTIL workspace contains the APL utility functions which are briefly described below. For further details, load UTIL and type SHOW HELP.

APLVERSION Identifies the version of Dyalog APL you are running.

The result is a 3-element vector of character vectors. The first element identifies the system type. The second contains the version number. The third element is either empty or is the character 'X' (X Window System) or 'W'

(Microsoft Windows).

BMVIEW Bitmap viewer

CENTRE Centres text within a field.

CODES This displays the decimal, ASCII and hex codes for every

key pressed. This is very useful if you need to set up your

own keyboard files.

DETRAIL Removes trailing blanks

Puts boxes around nested arrays to show structure and

depth. DISP produces a more compact result than

DISPLAY.

DISP 'ABC' (1 2 3)

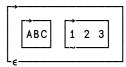
ABC 1 2 3

DISPLAY Puts boxes around nested arrays to show structure and

depth. The result is similar to that produced by the IBM

APL2 DISPLAY function.

DISPLAY 'ABC' (1 2 3)



ECHO Returns the value of a given environment variable

FNGREP Searches the functions named on the left (or the complete

workspace if the left argument is omitted) for matches of the regular expression on the right. Useful for locating in

which functions certain variables are used and set.

FNREPL Similar to FNGREP, but provides string replacement

LJUST Left-justifies text within a field

MAKEMAT Convert delimited vector to a matrix

MATRIX Make 1-row matrix from scalar or vector

PROP Display given property value for each node in a tree of

GUI objects



PROPS Display all property values for a given GUI object

RJUST Right-justify text within field

SET Equivalent to DOS SET command, e.g.

↑SET

COMSPEC C:\COMMAND.COM
PATH c:\dos;c:\dyalog

PROMPT \$p\$g

SETMON VIEWMON These functions help to analyse performance. SETMON

sets [MONITOR on all functions in the workspace, or on all functions used by that named in its argument. After running the system, VIEWMON is used to browse a report

showing CPU usage.

SM_TS TS_SM Converts dates between \[\] SM and \[\] TS formats

TREE Displays a tree of GUI objects

WSPACK Conserves workspace by sharing identical arrays



Dynamic functions

Dyalog's lambda

Dynamic functions (or *Dfns*) are a simplified form for defining functions and operators. While they sacrifice certain features of traditionally-defined functions (or *tradfns*) such as control structures, they give programmers a compact form for simple functions and clear way to:

- write functions that define and localise their own tools
- use anonymous functions, eg $\{\omega/\iota\rho\omega\}$ to minimise repetition or avoid assigning names to functions or arrays that will have no further use

DDB workspace

USE This workspace contains a lightweight database system that can replace a SQL database for many simple applications. See the section on *Storage* for details.

DFns workspace

This workspace, kept up to date on the Web, is an encyclopaedia of examples of programming with dynamic functions and operators.

Eval workspace

This workspace contains tools for studying the evaluation of expressions using syntax rules that include but are not limited to Dyalog's. It is not optimised for performance, but could be used in applications for processing custom domain-specific languages.

Min workspace

STUDY Implements a minimal programming language using only dynamic functions

Max workspace

STUDY Implements an extended version of the MIN language

Tube workspace

Demonstrates graph searching, applied to the underground rail networks of London, Paris, New York and other cities



Graphical User Interfaces

Dyalog system classes

Arachnid workspace

STUDY This is a card game that demonstrates various Dyalog GUI features, including the use

of the BitMap and Image objects.

BMEd workspace

USE This workspace contains functions for editing bitmaps and for creating picture

buttons.

CPro workspace

Causeway Pro framework for GUI

USE Causeway Pro is a framework for designing and building GUIs (graphical user

interfaces) for applications.

The workspace includes samples from the tutorial in Getting Started With Causeway.

Note that the workspace predates user-defined classes in Dyalog and includes its own implementation in the Class namespace.

Graphs workspace

STUDY This contains some business graphics utility functions and a graphics demonstration.

PocketWD workspace

ARCHIVE This is a version of the WDESIGN workspace for the PocketPC platform. See the notes

on WDESIGN below.

WDesign workspace

ARCHIVE This workspace contains a graphical tool for designing GUI forms and populating

them with controls. It resembles tools widely used for this purposes in other languages. The developer defines a form by gesturing with the mouse; the tool provides immediate visual feedback, and finally writes a function that recreates the

form.

WDESIGN is invitingly easy to use and automates work that in other languages is laborious. Its use is now deprecated for a combination of reasons.

The ability to lay out forms without mastering the corresponding APL expressions is deceptive. Getting a GUI working requires understanding the code behind it. A beginner is better served by studying and trying examples than using WDESIGN.

The Dyalog expressions required to generate a form are very simple. For someone who has learned them, WDESIGN does not save much work. And a human can write clearer GUI code than WDESIGN does.



The chief value of WDESIGN is in graphically positioning elements on a form. But Dyalog developers rarely invest heavily in interface design; clear and simple is the common standard. For this standard of presentation, it is hardly more difficult to guess the desired control coordinates and then tweak them.

WDESIGN does not allow you to develop GUIs without understanding the code behind them. The extra value of precise visual positioning is outweighed by clearer code and writing without a development tool. A beginner's time is better invested mastering GUI code than learning WDESIGN.

Wintro workspace

STUDY

The WINTRO workspace contains a tutorial introduction to the GUI features in Dyalog. It is intended to convey the general principles of how the system works, rather than providing specific information. A more detailed set of tutorials are provided in the WTUTOR workspace.

The tutorial consists of an executable sequence of lessons with instructions and commentary.

WTutor workspace

STUDY

The WTUTOR workspace contains a more elaborate set of tutorials to help you explore further aspects of Dyalog's GUI support.

WTutor95 workspace

STUDY

The WTUTOR95 workspace contains an additional set of tutorials.



WinForms

GDIForms workspace

STUDY

This example is converted from the GDIPlusShape sample provided on the *Visual Studio.NET Beta 2 Resource* CD. It illustrates non-rectangular forms. See the *DotNet Interface Guide*.

Tetris workspace

STUDY

This example is converted from the TETRIS sample that is provided on the *Visual Studio.NET Beta 2 Resource* CD. See the *DotNet Interface Guide*.

It illustrates how to use some of the graphical objects and methods provided by the .NET Framework. The original C# code that handles the GUI and drawing functions has been translated directly into APL. The code that handles the application logic has been completely re-written to take advantage of APL's array-handling capabilities.

WinForms workspace

STUDY

This workspace contains functions that demonstrate how you can use the System.Windows.Forms .Net class library to drive the Windows GUI. See the *DotNet Interface Guide*.



Object orientation

User-defined classes

The guides *OO for APLers* and *OO for Impatient APLers* introduce the use of native Dyalog support for user-defined classes.

OO4APL folder

This folder contains workspaces supporting the examples in *OO for APLers*.



Presentation

Newleaf workspace

Composing paged output

Newleaf is a toolkit for composing document pages. These can be presented in a choice of formats, including HTML, PDF, PostScript and RTF.

Newleaf supports flowed text columns, tables, frames and graphics and includes a viewer for proofing results.

The workspace includes an extensive set of examples.

Help Displays expressions that compose and display a simple

document, then several other examples

Seatrial 0 Exercises all the examples

Describe A short tutorial, analysing an example document



RainPro

Scalable vector graphics

RainPro is a toolkit for producing scalable vector graphics to a very high standard. The workspace includes extensive examples, of which the following is a sample.

Colours Shows chart colours and line styles

Patterns Show all fill patterns, markers, etc.

Sample Assorted charts to show some options

Sambars Test barchart options ... see Praxis (trend chart)

Rain 02 Compute rainfall graph to date (see Rain 90 etc)

Temp 02 ditto for temperatures (see Temp 89, Temp 90 etc)

Scatter Sample scatter plot ... see also Surface

Barchart ⁻⁸⁺?13p15 with hanging bars

Bench APL benchmarks from long ago

Pie 30+?7ρ120 Pie chart ... see also Twopies

Step Step chart ... note irregular X-ticks and labels

 $\label{eq:decomposition} \mbox{Dupax} \qquad \qquad \mbox{Independent Y axes } \dots \mbox{see Intercepts for axes}$

Frequency Frequency distributions, with annotations

Timeseries Simple timeseries, showing use of date labels

Notes Testbed for assorted notes and headings

View PG to show it on screen

Perspectives 3D charts now available!

Experiments Other interesting stuff

Seatrial 1 Complete test for all the above charts and more



Storage

DDB workspace

A lightweight database system

USE

The functions in the ddb namespace are used to maintain simple data arrays in a single mapped file. They provide a robust alternative to an 'inverted' component file, as long as the maximum size of the data in each field may be fixed at creation time.

create Create table

remove Remove table

append Append row/s to table

retain Retain only selected rows

open Open table (read/write)

defs Field definitions

get Get field/s from table

put Replace values in field(s)



Files workspace

Handling files and directories

rianding files and directoric

This workspace provides cover functions for common operations in the file system, encapsulating both native file-system primitives such as **INTIE** and Windows API calls.

See the source for function syntax.

AppendText Appends single-byte text to a named file

Copy Copy one file to another; protected mode optional

Delete a named file

Dir Directory information for a filepath

DirX Extended directory information for a filepath

Exists Boolean result indicates whether file exists

GetCurrentDirectory Get current directory

ReadAllLines Read a text file as single-byte text; return lines as nested

character vector

ReadAllText Read a text file as single-byte text

MkDir Make a directory

Move Named file to another location

PutText Write single-byte text to a file, accepting scalar, vector,

matrix or nested character arrays

RmDir Remove a directory

SetCurrentDirectory Set current directory



SQAPL workspace

USE

The ODBC interface is provided by SQAPL for ODBC which is included with Dyalog APL/W and distributed under licence from Insight Systems ApS.

SQAPL for ODBC is an interface between APL and database drivers which conform to the Microsoft ODBC specification.

ODBC drivers exist for a wide variety of databases, from simple drivers which give limited access to 'flat' DOS files, through more sophisticated local database managers such as Access, dBase and Paradox, to multi-user DBMS systems such as Oracle, Ingres, Sybase or DB2 running on remote hosts.

See the chapter on the ODBC Interface in the Interface Guide.



Threads

Dividing a process between multiple threads

Lift workspace

STUDY

This workspace simulates a lift taking people to the floor of their choice. Two lifts are used, but the example could easily be extended to more.

People arrive at the lift entrance pseudo-randomly. People get into the lift one at a time, in orderly fashion. When the lift is full, if there is nobody waiting, the lift door closes and the lift rises. The lift stops only at floors where people want to get out. People get out of the lift in a disorderly fashion.

Each lift and each person in the simulation is implemented as a separate thread.



Packaging

Using Dyalog programs in other contexts

Programs written in Dyalog may be components of other systems. (See also the section on Communications.)

OCXBrows workspace

USE

The OCXBROWS workspace lists the ActiveX (OCX) controls installed on the machine. Its Detail button displays the control's properties, events and methods — and its appearance if it has one. The utility of the workspace is limited by the paucity of information embedded in most controls; but where help files are supplied (see if you have Calendar Control 9.0 installed) reveals a wealth of useful information.

ActiveX folder

STUDY

These three workspaces, DUAL, DUALBASE and DUALFNS, support the ActiveX control example described in the *Interface Guide*.

APLClasses folder

STUDY

These workspaces and DLLs, from APLCLASSES1 to APLCLASSES5, contain examples to support the chapter on writing. Net classes in the *DotNet Interface Guide*.

APLScript folder

STUDY

This folder contains scripts and executables supporting the examples in the *DotNet Interface Guide* of creating executable applications from script files.

ASP.Net folder

STUDY

This folder contains materials to support the chapters in the *DotNet Interface Guide* on working with ASP.Net.



Appendix: Obsolete workspaces

The following workspaces from earlier versions of Dyalog are no longer thought applicable, and have been retired.

ATFIN DOSUTILS FASTFNS **FONTS** FTP GROUPS **KIBITZER** NTUTILS OPS **POSTSCRI PREDEMO** PREFECT **SMDEMO SMTUTOR** TUTOR XLATE